

### **SP 020**

Project_	
Item_	
Quantity_	
Date	

MODEL	Black smooth surfaces	Max. temperature     400°C
SPIDOGLASS SP020 ECO	Manual Control	Glass ceramic



#### **DESCRIPTION**

Professional Contact Cooking System with Glass Ceramic plates, suitable for cooking a wide array of different foods, as such: toast, sandwich, meat, fish, vegetables, eggs, etc. High quality cooking result thanks to heat distribution uniformity and use of shock resistance, non-stick, non-porous and impermeable to smells and tastes Glass Ceramic Cooking Surfaces.

High versatility of use thanks to **SHB™ Plus** technology which allows combined heating (contact + infrared) and high cooking Temperature setting.

Up to 60% saving in Preheating Time thanks to **SHB™ Plus.** Up to 60% saving in Energy consumption thanks to the **Protek.Safe™** high efficiency insulation system which eliminates unnecessary energy loss.

#### STANDARD COOKING FEATURES

#### **SETTINGS:**

- Manual Control
- Temperature set: 120 °C 400 °C.

#### STANDARD TECHNICAL FEATURES

- Double Black Smooth Glass Ceramic cooking plate:
  - 2 250x250 mm.
- Stainless Steel Case
- Ergonomic Handle
- Self-looking Handle Bracket
- 4 Non-Slip Feets
- Removable Dip Tray
- ON/OFF button and LED light

#### **ACCESSORIES**

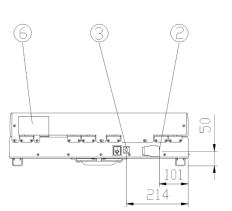
- METAL SCRAPER
   Metallic scraper for Glass Ceramic Surfaces (included)
- SPIDO CLEAN SPRAY DETERGENT
   750 ml Spray Detergent for Glass Ceramic and Steel Surfaces (to be purchased separately)

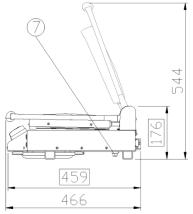
( (

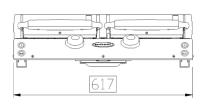


# **SP 020**

Views Connection positions Dimensions and Weights Installation requirements Power supply







CONNECTION POSITIONS	
2	Terminal board power supply
3	Unipotential terminal
6	Technical data plate
7	Safety thermostat

DIMENSIONS AND	WEIGHT
Width	617 mm
Depth	459 mm
Height	176 mm
Net Weight	10 Kg

#### **INSTALLATION REQUIREMENTS**

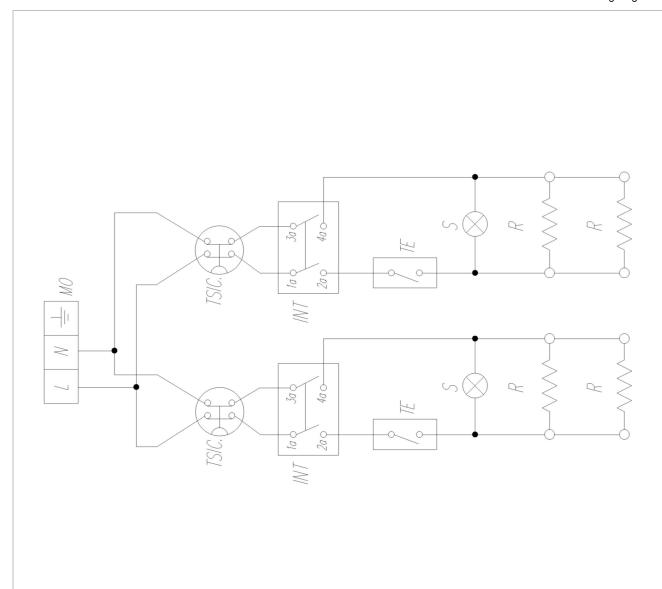
Installations must conform to all local electrical systems, specifically minimum wire gauge required for field connection, hydraulic and ventilation codes.

POWER SUPPLY	OWER SUPPLY	
	STANDARD	
Voltage	230 V	
Phase	1PH+N+PE	
Cycle	50-60 Hz	
Power	2 kW	
Maximum Amp Draw	13 A	
Power cable requirement	H07RN-F 3G 1.5 mm <sup>2</sup>	
Cord diameter	10 mm	
Plug	SCHUKO	



## **SP 020**

Wiring diagrams



WIRING	VIRING DIAGRAMS	
INT	Switch	
MO	Terminal board	
R	Heating element	
S	Pilot light	
TE	Thermostat	
TS	Safety thermostat	